Model 375

Reduced Pressure Principle Assembly

Application

Designed for installation on water lines to protect against both backsiphonage and backpressure of contaminated water into the potable water supply. Assembly shall provide protection where a potential health hazard exists.

Standards Compliance

- ASSE® Listed 1013
- IAPMO® Listed
- CSA® B64.4
- AWWA compliant C511
- Approved by the Foundation for Cross Connection Control and Hydraulic Research at the University of Southern California
- UL® Classified (less shut-off valves only, 3/4" 2")
- · C-UL® Classified (less shut-off valves only, 3/4" 2")

Materials

Housing Fasteners Elastomers	Reinforced Nylon, FDA approved Stainless Steel, 300 Series Silicone (FDA Approved)
	Buna Nitrile (FDA Approved)
Internals	Delrin, Nylon, NSF Listed
Springs	Stainless steel, 300 series
Ball Valves	Cast Bronze, ASTM B 584
Struts	Stainless Steel, 300 Series

Features

Maximum working water pressure 175	P
Maximum working water temperature 180	°F
Hydrostatic test pressure 350	P
End connections Threaded FNPT ANS	SL

175 PSI
180°F
350 PSI
ANSI B1.20.1



Options

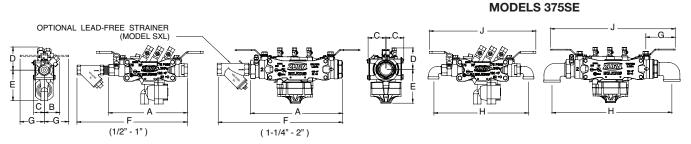
(Suffixes can be combined)

(ounixed oun		
-	with full port QT ball valves (standard	(t

- \Box L less ball valves, male pipe thread (3/4"-2" only)
- \Box S with bronze "Y" type strainer
- □ SE with street elbows
- □ FT with integral male 45° flare SAE test fitting
- \Box AG with air gap
- □ SAG with bronze "Y" strainer and air gap
- □ BOF with Blow out/Flush fitting
- B with black fusion epoxy coated ball valves & struts for theft protection

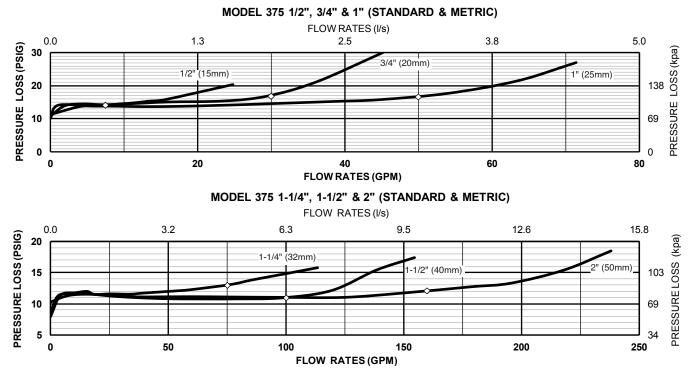
Accessories

- Repair kits
- □ Thermal expansion tank (Mdl. XT)
- □ Soft seated check valve (Mdl. 40XL2)
- □ Shock arrester (Model 1250XL)
- QT-SET Quick Test Fitting Set
- □ Blow out / Flush fitting (RK34-375BOF (1/2" or 3/4"),
- □ RK1-375BOF or RK114-350-375BOF)



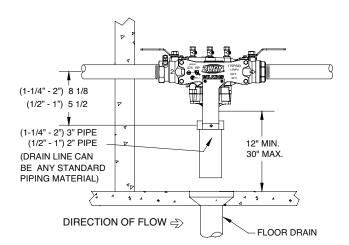
Dimensions & Weights (do not include pkg.)

		DIMENSIONS (approximate)														WEIGHT									
MODEL 375 SIZE		A		A LESS BALL VALVES		в		с		D		E		F		G		н		J		LESS BALL VALVES		WITH BALL VALVES	
in.	mm	in.	mm	in.	mm	in.	mm	in.	mm	in.	mm	in.	mm	in.	mm	in.	mm	in.	mm	in.	mm	lbs.	kg	lbs.	kg
1/2	20	8 7/8	225	n/a	n/a	1 15/16	49	1 3/8	35	2 15/16	75	3 7/8	98	12 1/4	311	3	76	10 7/8	276	12 1/4	311	4.7	2.1	5.7	2.6
3/4	20	8 7/8	225	7 1/8	181	1 15/16	49	1 3/8	35	2 15/16	75	3 7/8	98	12 5/8	321	3	76	11	279	12 1/4	311	4.7	2.1	5.7	2.6
1	25	11 3/16	284	8 7/8	225	2 1/4	57	1 13/16	46	3 7/16	87	4	102	14 9/16	370	4	102	13 3/4	349	15 1/4	387	8.2	3.7	9.7	4.4
1-1/4	32	14 7/8	378	14 3/8	367	3 3/8	86	3 1/8	80	3 3/4	95	5 3/4	146	20 1/2	521	3 3/4	95	18	457	18 1/2	470	18.7	8.5	20.5	9.3
1-1/2	40	15 1/4	387	14 3/8	367	3 3/8	86	3 1/8	80	3 3/4	95	5 3/4	146	22	559	4 1/2	114	18 3/4	476	20 1/4	514	18.3	8.0	21.5	9.8
2	50	16	406	14 3/8	367	3 3/8	86	3 1/8	80	3 3/4	95	5 3/4	146	24	610	4 3/4	120.7	20 3/4	527	20 3/4	527	19.4	8.8	23.5	10.7

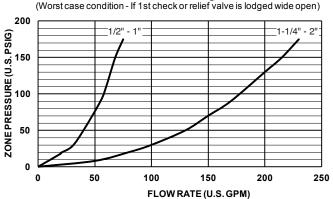


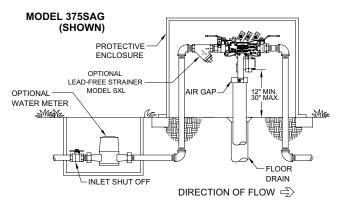
Typical Installation

Local codes shall govern installation requirements. To be installed in accordance with the manufacturers' instructions and the latest edition of the Uniform Plumbing Code. Unless otherwise specified, the assembly shall be mounted at a minimum of 12" (305mm) and a maximum of 30" (762mm) above adequate drains with sufficient side clearance for testing and maintenance. The installation shall be made so that no part of the unit can be submerged.



Relief Valve Discharge Rates





INDOOR INSTALLATION

OUTDOOR INSTALLATION

Specifications

The Reduced Pressure Principle Backflow Preventer shall be ASSE® Listed 1013, rated to 180°F and supplied with full port ball valves. The main body shall be Nylon and the seat disc elastomers shall be silicone. If installed indoors, the installation shall be supplied with an air gap adapter. The Reduced Pressure Principle Backflow Preventer shall be a ZURN WILKINS Model 375.